

Heritage





Ashbourne & Woburn



^^ smithson college - milton keynes

Ashbourne on two ring design bracket

The period style pendant luminaires Woburn™ and **Ashbourne**[™] combine heritage aesthetics with the latest in Holophane's optical technology. High quality precision optics achieve the outstanding performance and uniformity that you would expect from a Holophane luminaire, providing two different light distributions for a variety of applications. Both luminaires are available with a range of decorative brackets and column embellishments to create a distinctive look in harmony with the surrounding architecture.

features and benefits

Two light distributions

> Maximum efficiency and uniformity for any application

Precision aluminium reflector

> Excellent optical performance

Decorative brackets & column embellishments

> Adaptable aesthetics to blend in with the environment

applications

- > Residential streets
- > Amenity areas
- > Entrance roads
- > Pedestrian zones
- > Shopping precincts
- > Parks
- > Town squares
- > Heritage sites

light source

Lumen packages ranging from 2,000 lm to 20,000 lumens

IP rating

IP65 **♦**♠♠

approvals

Complies with EN60598

C€

For further information please visit the Holophane website www.holophane.co.uk



specification

The luminaire shall consist of an aluminium spun canopy and a dished, clear UV stable polycarbonate enclosure, housing a combined removable gear and a hinge down optic tray for use with a range of LED lumen packages. Access to the luminaire shall be achieved by releasing two over-centre catches. The luminaire shall be suitable for pendant mounting on a range of decorative brackets via an easy fit coupling or with an 11/4" to 1,1/4" BSP thread. The luminaire shall be sealed to IP65 and complies with EN60598. A factory-fitted miniature photocell shall be available as an option.

windage

Luminaire

Ashbourne A1	0.18m ²	
Ashbourne A2	0.22m ²	
Ashbourne A3	$0.24m^{2}$	
Woburn A1	$0.18m^{2}$	
Woburn A2	0.22m ²	
Woburn A3	0.24m ²	


weights

Luminaire

Lammano	
Ashbourne A1	11kg
Ashbourne A2	12kg
Ashbourne A3	13kg
Woburn A1	11kg
Woburn A2	12kg
Woburn A3	14kg

light distributions

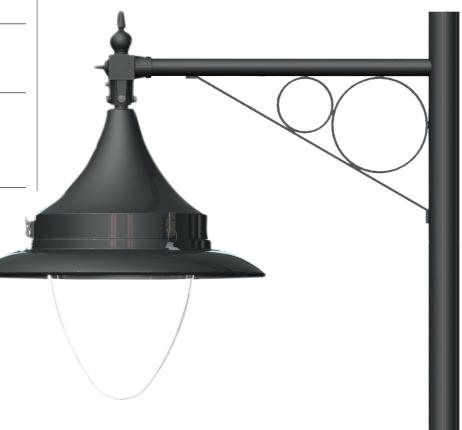
Asymmetric (.AY)

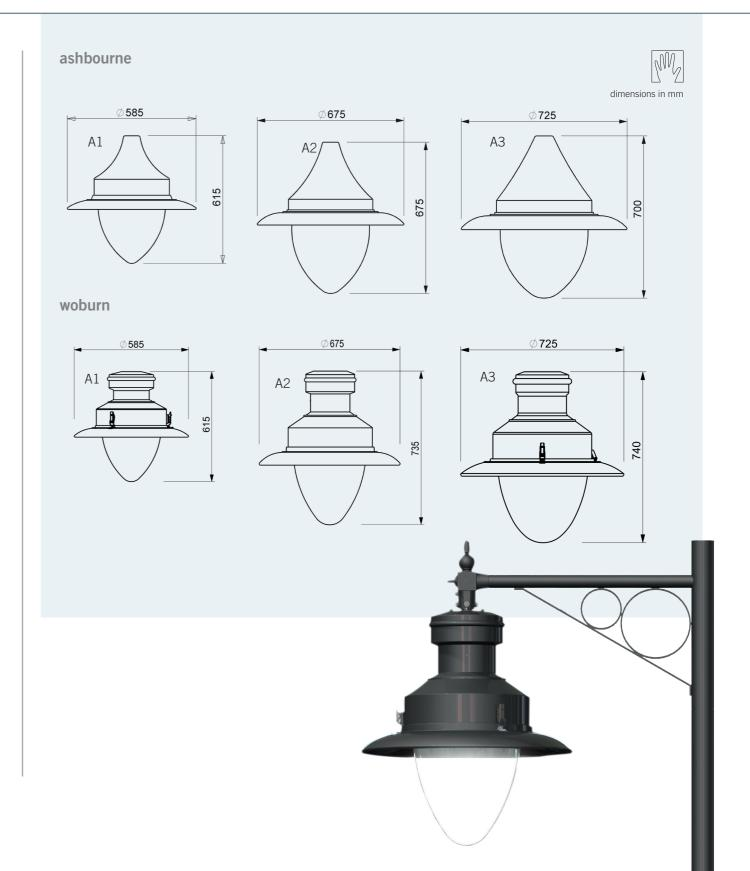


Long and Narrow (.NR)



Photometric data is available at www.holophane.co.uk








Lumen data is considered to be representative of the configuration shown, and may vary, with a tolerance on flux of +/- 7% (typical of LED manufacturers data) and luminaire power of +/- 5%



Lumen data is considered to be representative of the configuration shown, and may vary, with a tolerance on flux of +/- 7% (typical of LED manufacturers data) and luminaire power of +/- 5%.

Sherington



^^ hackney churchyard - london ^ sherington village - milton keynes

The traditional look of this hand-crafted copper lantern in the style of a Victorian gas lantern belies the up-to-date technology within. Its optical assembly with a Holophane precision optics provides two different light distributions for outstanding performance and uniformity. A range of decorative brackets and column embellishments are available to adapt the appearance of the luminaire to its surroundings. The combination of this decorative heritage lantern with Holophane's modern optical technology offers a traditional, period-style appearance without compromising the need to maintain lighting standards.

features and benefits

Brass reinforced side ribs

> Enhanced durability

Two light distributions

> Maximising efficiency and uniformity for any application

Excellent optical performance

Decorative brackets & column embellishments

> Adaptable aesthetics to blend in with the environment

Tool-free access

> Easy maintenance

applications

- > Residential streets
- > Amenity areas
- > Entrance roads
- > Pedestrian zones
- Shopping precinctsParks
- > Town squares
- > Heritage sites

light source

Lumen packages ranging from 2,000 lm to 14,000 lumens

IP rating

IP65 **♦**♠♠

approvals

Complies with EN60598

C€

For further information please visit the Holophane website www.holophane.co.uk



specification

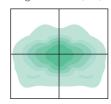
The luminaire shall consist of a hand crafted copper frame with brass reinforcing rods secured in frame corners and a period style tent canopy housing the control gear for use with a range of LED lumen packages. The frame shall hold one-piece UV stable. The luminaire shall be suitable for 76mm post-top mounting via a frog bracket made of zinc sprayed and powder-coated steel. The luminaire shall be sealed to IP65 and complies with EN60598. A factory-fitted miniature photocell shall be available as an option. A range of complementary columns, brackets and optional column embellishments shall also be available.

light distributions

Asymmetric (.AY)

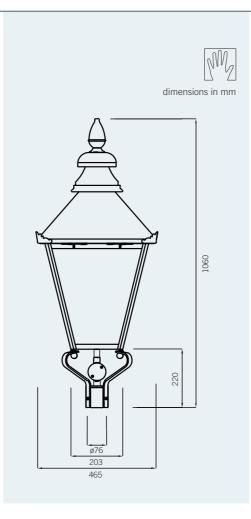


Long and Narrow (.NR)



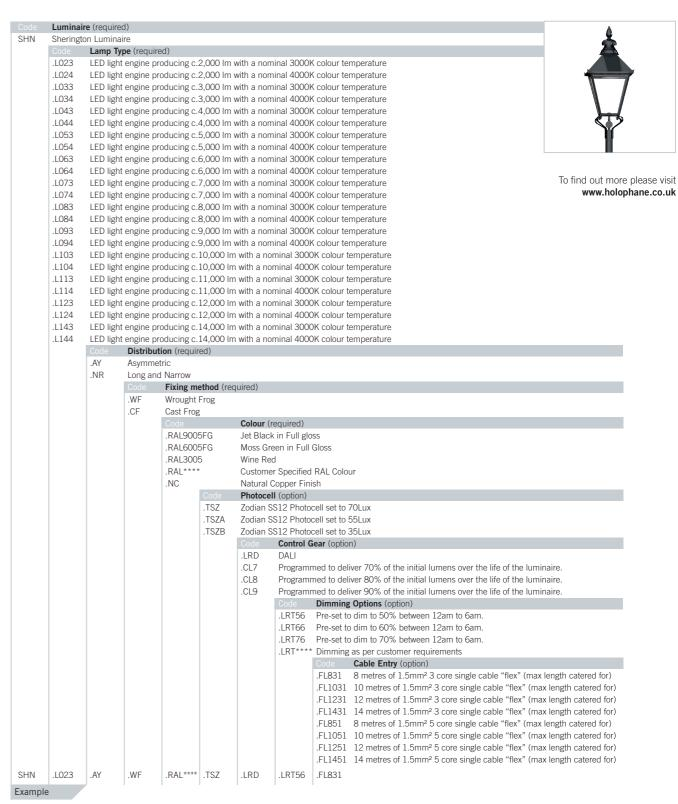
Photometric data is available at www.holophane.co.uk



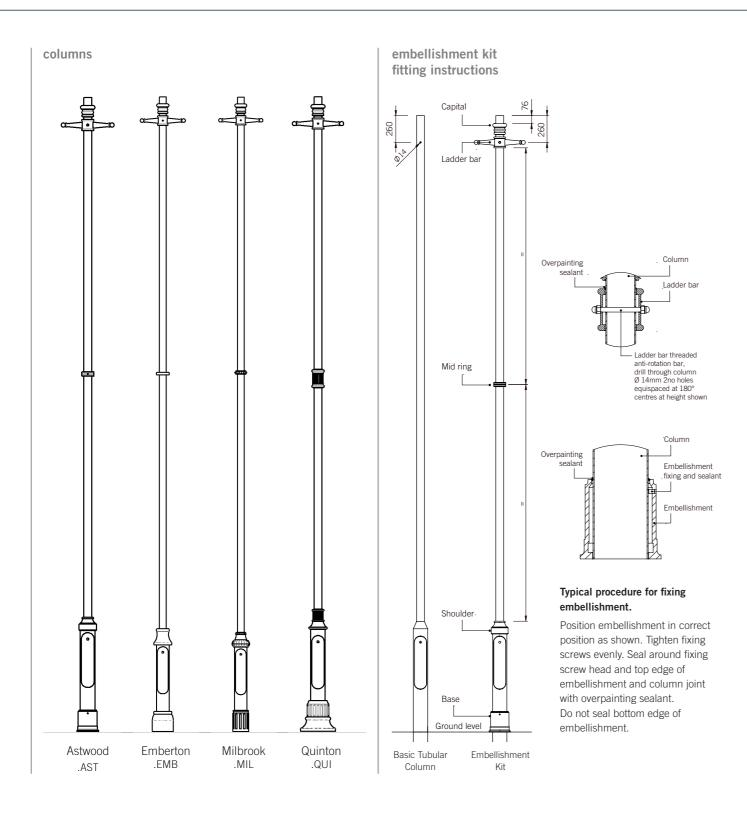


ordering details

sherington luminaire



Lumen data is considered to be representative of the configuration shown, and may vary, with a tolerance on flux of +/- 7% (typical of LED manufacturers data) and luminaire power of +/- 5%.



column brackets windage

Two Rings	0.75m	1.25m
76mmø	$0.16m^{2}$	$0.21m^{2}$
89mmø	0.16m ²	0.21m ²
114mmø	0.17m ²	0.22m ²

Scroll	0.75m	1.25m	
76mmø	$0.15m^{2}$	$0.21m^{2}$	
89mmø	0.15m ²	0.21m ²	
114mmø	0.16m ²	0.22m ²	

luminaire windage

Luminaire

Ashbourne A1 Ashbourne A2 Ashbourne A3	0.18m ² 0.22m ² 0.24m ²	
Woburn A1 Woburn A2	0.18m ² 0.22m ²	
Woburn A3 Sherington	0.24m ² 0.23m ²	

luminaire weights

Luminaire

11kg	
12kg	
13kg	
11kg	
12kg	
14kg	
14kg	
	12kg 13kg 11kg 12kg 14kg

column brackets weights

To fit shaft diameter	76mmø	89mmø	114mmø
Two Rings 0.75m	19kg	20kg	22kg
Three Rings 1.25m	23kg	24kg	30kg
Scroll 0.75m	18kg	19kg	21kg
Scroll 1.25m	22kg	3kg	29kg

column shaft / base diameter mm

Column height	Single	bracket	Twin Bracket
	shaftø	baseø	shaftø baseø
4m	76	140	76 140
5m	76	140	89 168
6m	89	168	114 168
7m	114	168	114 168
8m	114	168	114 168





ordering details columns & brackets

Code		olumn (required)					
HRTB			ompartmer	nt Column			
	Code		(required)				
	.AST	Astwood					
	.EMB	Emberto					
	.MIL	Millbrool	k				
	.QUI	Quinton	า				
		Code	Height (r	equired)			
			3 metre				
		.4	4 metre				
		.5	5 metre				
		.6	6 metre				
		.8	8 metre				
		.10	10 metre				
		.12	12 metre				
			Code	Bracket	(required))	
			.PT	Post top	(60-76mr	n post top mountin	g)
			.1AC	Single ca	amber des	sign bracket with 0.	75m outreach
			.2AC	Twin car	nber desig	gn bracket with 0.7	5m outreach
			.1ACL	Single ca	amber des	sign bracket with 1.	25m outreach
			.2ACL	-		gn bracket with 1.2	
			.1AS		,	n bracket with 0.75	
		.2AS .1ASL		_	n scroll design bracket with 0.75m outreach		
			.1ASL	Single scroll design bracket with 1.25m outreach			
			.2ASL	-	_	bracket with 1.25m	
			.1A2		_		
		.2A2 .1A2L	Single two ring design bracket with 0.75m Outreach Twin two ring design bracket with 0.75m outreach Single two ring design bracket with 1.25m Outreach				
					_	gn bracket with 1.2	
			.ZAZL	Code		ne (required)	On outleach
				.LMZ			nd zones (compliant to EN40)
				.HVZ	_		(compliant to EN40)
				.HEZ		,	cones (compliant to EN40)
				.nez	Code	Flange Base (red	
					.FB1	•	1 able to be buried
					.FB1	0	
					.FBZ		2 able to be burie
						Code	Colour (required)
						.RAL9005FG	Jet Black in Full gloss
						.RAL6005FG	Moss Green in Full Gloss
						.RAL3005	Wine Red
						.RAL****	Customer Specified RAL Colour
IRTB	.AST	.3	.PT	.LMZ	.FB1	.RAL***	





Heritage



Bond Avenue, Bletchley, Milton Keynes MK1 1JG United Kingdom Telephone: +44 (0) 1908 649292 UK Fax: +44 (0) 1908 367618 International Fax: +44 (0) 1908 363789

E-mail: info@holophane.co.uk

www.holophane.co.uk











